



Hawks don't Hibernate

We wish our readers a great festive season – Macrocast is taking a break and will come back on 9 January 2023

- The Fed spoke even more clearly, but the market continues to price rate cuts next year.
- The ECB's hawkish turn stunned the market and adds to the downside risks to the European economy and raises questions on fragmentation.

We've had quite an eventful week on the monetary policy front for this last Macrocast of the year, and this fits quite nicely in our general narrative for next year. Indeed, for us 2023 is likely to be the "mirror image" of 2022. Faster, broader, and more persistent inflation has defined 2022, but with remarkable resilience of the real economy. Conversely, we expect a significant disinflation for 2023, but with a heavy toll on activity, largely because for the first time this century, central banks on both sides of the Atlantic are not trying to accommodate the slowdown. Quite the opposite, they are ready to engineer it, as a painful but necessary condition to get inflation back under control.

True, the new Fed's forecasts are still consistent with only a very shallow recession in 2023 "at worse", but as we expected the new median terminal rate in the dot plot suggests the FOMC is ready to go very deep into restriction, and stay there for long, to get inflation back under control. Collectively, investors are still not listening though, as forwards continue to price a good 50 bps worth of cuts in the second half of next year. Even if we agree that some tangible signs of disinflation are now appearing in the US, this creates some uncomfortably large space for disappointment in the markets next year.

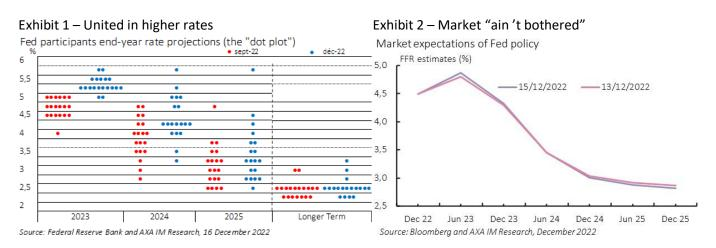
Meanwhile, the ECB gave us a proper "hawkish festival". We now expect a terminal rate at 3.25%, well into restrictive territory, with risks tilted to the upside. It is tempting to read last week's ECB communication as an adaptation to the Fed's own hawkishness the previous day, with a desire to avoid a depreciation in the euro exchange rate which would impair the European disinflation. This is understandable, but it feeds into the "race to the top" setup lamented by M. Obstfeld a few months ago, which may ultimately bring about an excessive degree of aggregate monetary tightening in the global economy. Besides, with this hawkish tilt, beyond the fact it is adding to the already daunting headwinds blowing against the European economy, the ECB is taking risks with fragmentation in the Euro area. The ECB has given itself some space to recalibrate QT next June. This is wise but may not suffice.



The Fed speaks even more clearly, but the market shrugs

The Federal Reserve (Fed) left little space for interpretation when executing a hawkish gear-change to 50bps last week. The whole package was a powerful summary of what Jay Powell has been saying for months: the central bank is far from being done, and it would be wrong to expect a quick turnaround at any point in 2023. As we expected, the "dot plot" was the main channel of forward guidance. Beyond the move to 5.1% for the median forecast at the end of 2023 — in line with our own expectation for the terminal rate — what we found striking is how homogenous the Federal Open Market Committee (FOMC) is on the year-ahead trajectory, with only two members considering a policy rate below 5% could be appropriate, and only marginally so (see Exhibit 1). Predictably, projections become more scattered through the forecasting horizon, but we think the market should take note of the fact that only *one* FOMC member believes that in 2025 the Fed could afford to bring its policy rate below the long-term level of 2.5% commonly seen as neutral in the US (reflected in the dot plot's continued anchoring at this value for its long-term forecast).

Such strong consensus within the FOMC on what needs to be done should normally convince the market that the Fed "means business" and trigger a swift re-appraisal of its views on the likely trajectory, but this did not happen. Exhibit 2 illustrates how the market expectations for the Fed policy derived from forwards barely moved after the December meeting. The collective, infinite wisdom of investors still expect rate cuts in the second half of 2023, with the Fed Funds finishing the year at 4.37%, more than 50bps below the "dot plot". A possibility is that the market believes the Fed is "bluffing tactically", in other words that, in a situation of elevated observed inflation and risks of inflation expectations de-anchoring, it makes sense for the central bank to "talk tough" and provision for the *risk* monetary policy will have to go deep into restriction, but without a high degree of conviction. This may be true, but the FOMC's unity pleads for a simpler explanation: the Fed and the market disagree on the macroeconomic trajectory next year.



Let's start with the macro rationale laid out by the Fed last week. The 50bps upgrade in the terminal rate relative to September is consistent with the revision in the inflation forecast, since the "median FOMC member" now projects core Personal Consumption Expenditures (PCE) to rise by another 0.4 percentage point in 2023. Such additional tightening required to get inflation to finally land will entail more pain for the real economy, and the FOMC has also revised down its projection for GDP growth, down from 1.2%yoy in Q4 2023 in September to 0.5% now. 0.5%yoy is an interesting choice, since from a purely arithmetical point of view it could either be consistent with near stagnation across next year, or with a shallow recession in 1H followed by a brisk recovery in 2H. The Fed is thus still not convinced it needs to engineer a properly sinister contraction in activity to get inflation back to 2% - even if it now projects the unemployment rate to raise by nearly one full percentage point next year.

This may be source of divergence between the market and the Fed. Investors are counting on a deeper recession than what the central bank is still projecting, providing for a faster demise of inflation.



More tangible signs of US disinflation

True, this idea that the Fed is underestimating the looming deterioration in the real economy found some backing evidence over last 10 days, which may have strongly contributed to keeping market expectations stubbornly dovish on the Fed's strategy despite Powell's clarity. The disappointing retail sales last week may only be an accident, but it's of course tempting to read it in combination with the latest signals that the United States (US) labour market is softening. But more crucially, it's probably the inflation print for November, the second downside surprise in a row, which may explain the market's doubts as to the Fed's capacity to deliver on its projected stance.

Exhibit 3 – It's getting slower

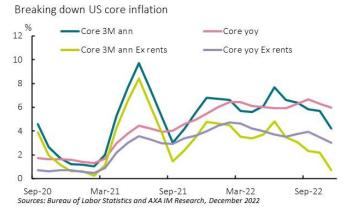
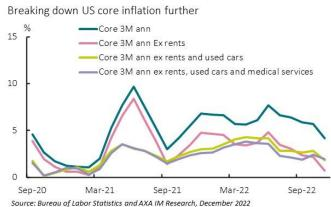


Exhibit 4 – Still some impact from used cars



As usual, rather than obsessing on the month-on-month or – on the other side of the spectrum – the year-on-year change, we prefer to "vary the angles" and look at the 3-month annualised rate to check for potential inflexions. Using the latter, the message on core inflation becomes quite clear, with the slowest gain of the year at 4.3% in November, and a regular deceleration since the end of the summer. Things become even more interesting when taking away some of the stickiest components of inflation, rents in particular. Indeed, excluding rents, the drop in core inflation becomes truly spectacular, reaching a meagre 0.6% in 3-month annualized terms, unseen since January 2021 (see Exhibit 3).

Of course, one needs to be prudent when slicing the consumer price index as precision is gained to the detriment of relevance – excluding rents, only 60% of the core index remain. Yet, we think such approach is warranted in the current configuration because we can count on a slowdown in rents in the course of 2023 with a high level of confidence: house selling prices have already started to decelerate as a result of the rise in mortgage rates, and rents follow purchasing prices with a quite reliable lag of 6 to 9 months. It would be tempting to consider that "cyclical" inflation has been vanquished, and that "all" the Fed would now have to do is sit tight and wait for rents to decelerate.

But digging further in the details, more complexity arises. We made the point two weeks ago that with a large chunk of the ongoing inflation being explained by the sharp slowdown in industrial goods prices, "accidents" would probably happen in the coming months given the high volatility of this component of the Consumer Price Index (CPI). In November, the price of used cars — which has been the bane of US forecasters for two years given its extremely erratic movements — crashed and on a three-month annualized basis, they fell by nearly 25%. This mechanically means that without this shock, core inflation decelerated to "only" 2% in November in 3-month annualized terms. There was also quite a lot of market chatter on the drop in medical services prices, but while they helped with taking the monthly change down, over 3-Month it does not change the picture (see Exhibit 4). Our point here is that we may not be able to count on many repeats of such a slide in used cars in the months ahead, so extrapolating too much from the November print is risky.

Yet, since core inflation seems to be back to 2% annualized when excluding the impact of rents and used cars, many observers will still be tempted to call the near end of the US inflation spike. That's the message we get from the inflation-indexed bonds, since the 2-year breakeven has fallen to 2.13% last Friday – hence less than 2% once the



wedge with PCE is taken away, down 15 basis points in 10 days. This would however ignore the possibility to see more second round effects in 2023. Indeed, slicing the consumer price index makes sense to explain the recent changes in inflation, but consumers react to inflation as a whole, and do not really care what drives the spike. Wage earners want to protect their purchasing power from the inflation shock irrespective of its origin, and this gets us back to our discussion from three weeks ago. Given the Fed's doubts on the reality and/or magnitude of the labour market softening, their readiness to go further on their tightening makes sense.

All in all, we think the current market pricing creates some uncomfortably large space for disappointment next year. For the market to be right on rate cuts in 2H, a quick and significant downturn needs to happen in the real economy, which we don't think the equity market – and possibly the corporate bonds market – has completely priced. If the market is wrong and the Fed is on hold in 2H 2023, the real economy may fare better than investors expect in 2023, but the relief in the form of lower rates will take time to materialise, while persistent inflation may trigger a readjustment in the risk premium on the long end of the curve. We cannot either exclude a third, properly problematic scenario cumulating the two downsides, where the real economy contracts severely into a significant recession without producing enough disinflationary forces, forcing the Fed to maintain a very hawkish stance throughout the year, going beyond 5% for the terminal rate.

The ECB reads the riot act, and market gives up

The fact that the Fed had been "predictably" hawkish last week may also explain while its message fell flat on the market's ears. After all, most economists were expecting a strong message from the Fed accompanying their gear-change, and Powell did not go substantially further than those expectations. Conversely, the European Central Bank (ECB) delivered an unexpected "hawkish festival" last week. We thought the ECB would also offset its gear-change with a big dollop of hawkish rhetoric, but we got much more than we thought on that front, as most other observers. It may be this element of surprise – completely missing in the Fed's case – which may have triggered the strong market reaction in Europe when it comes to central bank pricing.

Governing Council Holzmann came up with a great summary of last week's council meeting: they hesitated between 50bps and 75 and chose to produce the most hawkish 50bps hike they could think of, by making it absolutely plain that the central bank is far from its terminal rate. Indeed, the ECB has rarely been clearer on its likely short-term path for policy rates than since they have officially buried forward guidance. The key sentence in the prepared statement was "interest rates will still have to rise significantly at a steady pace to reach levels that are sufficiently restrictive to ensure a timely return of inflation to our two per cent medium-term target", but Christine Lagarde was even more specific in the Q&A: "Based on the information that we have available today, that predicates another 50-basis-point rate hike at our next meeting, and possibly at the one after that, and possibly thereafter, but everything will also be determined by the review of data. So don't assume that it's a one-shot 50; it's more than that. I don't know how many more times".

Our expectation was that, once the ECB hits the upper end of the "neutral rage" — which is now the case with the deposit rate at 2% - it would take a "proper discussion" — which we thought would take place in Q1 — on the modalities and pace of going into restriction. We thought they would eventually make that decision, but allowing for more data to become available, something which is consistent with the notion that the ECB would be data dependent, a point Christine Lagarde made again last week. It seems the central bank considers that it has enough data already to cross the Rubicon of restriction — and by some margin — without much more debate. We think the ECB is now less dependent on the dataflow than dependent on its own forecasts. Over the last decade they have spectacularly over-estimated inflation. Then over the last two years they have spectacularly under-estimated it. This — reasonably — made the ECB quite prudent in its handling of projections over the last few months. It seems however that this time, for 2023, they have decided to tie themselves to *one* macro scenario.

Indeed, digging into the macroeconomic rationale, the key sentence in the Q&A was the point that the market pricing of the ECB's policy rate trajectory – before last week's meeting – was too low to be consistent with a return to 2% inflation within the appropriate timeframe. Since market pricing had the terminal rate at 2.9% in the ECB's forecasts' technical assumptions, this suggests the ECB wants to go significantly above 3%. 50 basis points in both February and March thus seems to be in the bag, and that is now our baseline.



We were surprised by the magnitude of the upward revision in the inflation forecasts, and the "landing point" in 2025 remaining so significantly above target (2.4% for core, see Exhibit 5). We find it striking that the ECB expects inflation in more than 2 years to be roughly at the same level in the Euro area and the US. European inflation has been on trend lower than in the US, and there was no obvious situation of excess demand in the Euro area – a big difference with the US – before the Ukraine war struck.

Exhibit 5 - Inflation higher for longer

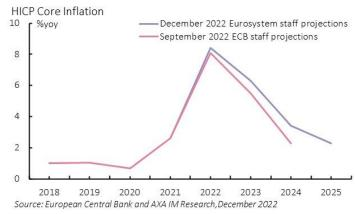


Exhibit 6 – Market duly revised its pricing



The strong upgrade on inflation is to a large extent driven by a relatively positive view on the state of the real economy, with a GDP forecast at +0.5% for the 2023, which crucially does not entail any significant decline of the labour market. Importantly, they expect a very significant acceleration in wages - 5.2% next year. Beyond the assumption on wages itself, it is worth noting passthrough from compensation per employee to core seems very strong (+0.5pp upside revision in 2022 relative to the September batch and +0.4pp in 2023 for compensation and +0.8pp for core). The central bank has clearly made many technical choices to produce this stark message on the direction of travel. We are however tempted to think a less-than-rosy dataflow on the real economy in the coming months will ultimately stay the ECB's hand. We thus converge with the market pricing – see Exhibit 6 – to expect a terminal rate at 3.25%, the central bank finishing with a single 25bps hike in May, before pausing when the June forecasts come out. The risk around this call – significantly revised up from our initial 2.5% given the stark communication from the ECB - is however clearly tilted to the upside, with a significant risk the ECB gets to 3.5%.

Beyond the purely macroeconomic rationale, it is tempting to read last week's ECB communication as an adaptation to the Fed's own hawkishness the previous day, with a desire to avoid a depreciation in the euro exchange rate which would impair the European disinflation. When the Fed merely has to revise up its stated terminal rate to send a signal, the ECB has to resort to a more contorted approach: proceeding by "reverse engineering" by arguing that existing market pricing will not suffice and nail the point home by commenting directly on the next moves. In a way, the Fed's "forward guidance by construction" embedded in the "dot plot" makes it difficult for the ECB not to provide *any* forward guidance, at least as long as it seeks to exercise influence over the exchange rate. This is understandable, but it feeds into the "race to the top" setup lamented by M. Obstfeld a few months ago, which may ultimately bring about an excessive aggregate degree of monetary tightening in the global economy.

Besides, with this hawkish tilt, the ECB is clearly ready to take risks with fragmentation in the Euro area, with the Italian 10-year spread moving back above 200bps and reaching the highest level since the beginning of November. Unsurprisingly, the Italian government was very vocal last week in its direct criticism of the central bank. The natural slope for Rome would be to become more assertive in its discussions with Brussels on some repurposing of its Next Generation funds, arguing that the monetary policy tightening is creating some specific pressure for Italy. There are limits however to how far G. Meloni's administration can go there, given the market's sensitivity to any sign of strain between the country and the European institutions. Still, the magnitude of the market reaction last week calls for a lot of prudence on Quantitative Tightening (QT).



On this, the ECB announcements were a bit of a mixed bag. Unsurprisingly interest rates are to remain the primary tool to fight above target inflation in the medium run. President Lagarde specified during the press conference that unwinding the bond portfolio should not provide an indication of "policy stance". Asset Purchase Programme (APP) holdings will decline from March at a measured and predictable pace: EUR15bn per month until the end of Q2 - roughly 50% of assets will not be reinvested - a bit more aggressive than our baseline at EUR10bn from April, EUR20bn from July, EUR30bn from October. Yet, the central bank has given itself some leeway to recalibrate the pace for the second half of the year. This will allow them to gauge the market reaction and potentially minimize volatility. This may not be enough though. Christine Lagarde had a question on the Transmission Protection Instrument (TPI) last week. It may not be the last if pressure continues on the Italian bond market.

What we will focus on in next weeks



China:

Tue: Loan Prime Rates

Country/Region

• Congress continues to balance passing omnibus spending • FOMC raises rates by 0.50%, unanimously - in line. Dots signal further and more persistent hikes than market bill for next financial year, or another short-term pass to envisages. Market posts little reaction negotiate in Rep majority House next year • CPI inflation (Nov) - headline and core 0.1ppt softer than • PCE inflation (Nov) expected to soften after CPI expected. Goods falling, core services persistent • GDP (Q3) – final estimates expected unchanged • Retail sales (Nov) fall after downward revised Oct • Housing data (Nov/Dec) to gauge scale of slowdown in • Congress passes one-week bill to avert shutdown sales and building • ECB hikes interest rates by 50bps, very hawkish speech, we• Ge Ifo should mirror Ge PMIs revised up terminal rate to 3.25%, APP reinvestment to be • Ge and It Nov producer price is expected to decline again halved from Mar onwards on the back of lower oil prices and stabilisation of gas • Dec Flash EMU PMIs still in contraction but closer to 50, prices. But focus must be on food and goods PPI to catch Svcs at 49.1 (+0.6pp), Comp Output at 48.8 (+1pp). Ge any pivot from the supply side of inflation slightly better, Fr weaker, in contradiction with business • Q3 EMU wages to see if it matches recent large upgrade climate that came at 102 from ECB Dec macro projection (4.5% in 2022) • Final EMU HICP at 10.1%yoy (0.1pp vs flash) • Dec consumer flash across EMU • EMU October IP fell by 2%mom • Belgium CPI • MPC meeting: +50bp hike to 3.50%. Three-way split w/ • UK public finances (Nov) two votes for a pause seen dovishly by markets • National accounts (Q3) expected to be revised little from • Monthly GDP (Oct) rose 0.5% (cons) pushed higher by -0.2%, savings ratio figures will be watched closely rebound from additional Sept bank holiday • Current account (Q3) expected to continue to narrow CPI inflation (Nov) confirm inflation past peak with a from Q2's 33.8bn (5.5% of GDP) • Further industrial action across sectors including postal decline to 10.7% on fall in fuel prices and core goods • U/rate (Oct) rose to 3.7%, wage growth was firm workers and train workers • BoJ Tankan (Dec): Results point to recovery driven by non- • BoJ meeting (Mon/Tues): expect all policy tools to be left manufacturing sectors • Travel boom continues, inbound visitors rise to 980k in • CPI inflation (Thu) expected at 3.7%yoy with 'Core' CPI (ex Nov from Oct's 540k fresh food) expected at 3.6%yoy • Exports (Nov) rose 1%mom up for 2nd month in a row Leading index (Oct) • Mfg PMI down to 48.8, 9th consecutive month of declines • November's activities data continues to signal weakening • Markets to continue to stay focused on Beijing's COVID momentum. Infrastructure investment edged higher, but outbreak and the spread to the wider country retail sales and industrial output were markedly weaker • Meanwhile authorities persist with policy changes, and we COVID cases surge across China, although official statistics watch for possibly further relaxation of more COVID-19 no longer produced. Beijing sees marked drop in activity related measures • Beijing delayed CEWC on surging COVID cases • CB: Mexico hiked +50bp to 10.50%, Taiwan +12.5bp to • CB: Indonesia is expected to hike +25bp to 5.50%. Turkey 1.75% & Philippines +50bp to 5.50% (9.0%), Czech Rep. (7.0%) & Hungary to stay on hold • Annual inflation (Nov) fell in Brazil (5.9%) & South Africa (13.0%)• Annual inflation (Nov) data in Korea, Malaysia & Singapore (7.4%). It rose in Czech Rep (16.2%) • Chile will try to draft a new constitution for a 2nd time • Industrial prod. (Oct) figures in Singapore & Taiwan • Peru announces early elections for April 2024 Mon: NAHB housing market indx (Dec); Tue: Housing starts (Nov), Building permits (Nov); Wed: Current account Upcoming (Q3), Conference Board consumer conf. (Dec), Existing home sales (Nov); Thu: GDP (Q3), Core PCE (Q3), Weekly events US: jobless claims (17 Dec), Leading indx (Nov); Fri: PCE & Core PCE (Nov), Personal income & spending (Nov), Durable goods orders (Nov), Michigan consumer sentiment & inflation expectations (Dec), New home sales (Nov) Mon: Ge IfO business climate indx (Dec); Tue: EU19 Consumer conf. (Dec), Ge PPI (Nov); Fri: It ISTAT business & Euro Area: consumer conf. (Dec), Sp GDP (Q3) Mon: CBI Industrial Trends survey (Dec); Wed: PSNB ex-banking groups (Nov), PSNB (Nov), CBI Distributive Trades UK: survey (Dec); Thu: GDP (Q3), Business investment (Q3), Private consumption (Q3), Current account (Q3) Japan: Tue: BoJ announcement; Thu: Leading indx (Oct), CPI (Nov)

What we focused on last week



About AXA Investment Managers

At end of December 2021, AXA IM employs over 2,460 employees around the world, operates out of 23 offices across 18 countries and is part of the AXA Group, a worldwide leader in insurance and asset management.

In Singapore, this document is issued by AXA Investment Managers Asia (Singapore) Ltd. (Registration No. 199001714W). In Hong Kong, this Communication is issued by AXA Investment Managers Asia Ltd ("AXA IM Asia"), an entity licensed by the Securities and Futures Commission of Hong Kong ("SFC"). This advertisement has been prepared without taking into account the specific personal circumstances, investment objectives, financial situation or particular needs of any particular person and may be subject to change without notice. Nothing contained in this Communication shall constitute an offer to enter into, or a term or condition of, any business, trade, contract or agreement with the recipient or any other party. This advertisement shall not be deemed to constitute investment, tax or legal advice, or an offer for sale or solicitation to invest in any particular fund. If you are unsure about the meaning of any information contained in this advertisement, please consult your financial or other professional advisers. Investment involves risks. Be aware that investments may increase or decrease in value and that past performance is no guarantee of future returns, you may not get back the amount originally invested. You should not make any investment decision based on this material alone. This advertisement has not been reviewed by the SFC or by the Monetary Authority of Singapore. © 2022 AXA Investment Managers. All rights reserved.

In Australia, this document has been issued by AXA Investment Managers Australia Ltd (ABN 47 107 346 841 AFSL 273320) ("AXA IM Australia") and is intended only for professional investors, sophisticated investors and wholesale clients as defined in the Corporations Act 2001 (Cth).

This document and the information contained herein are intended for the use of wholesale clients only and should not be relied upon by retail clients or investors. They have been prepared and issued for private informational and educational purposes only at the sole request of the specified recipients, and not intended for general circulation. They are strictly confidential, and must not be reproduced, circulated, distributed, redistributed or otherwise used, in whole or in part, in any way without the prior written consent of AXA IM Asia. They are not intended for distribution to any persons or in any jurisdictions for which it is

To the maximum extent permitted by law, AXA IM Asia makes no warranty as to the accuracy or suitability of any information contained herein and accepts no responsibility whatsoever for errors or misstatements, whether negligent or otherwise. Such information may be subject to change without notice. The data contained herein, including but not limited to any backtesting, simulated performance history, scenario analysis and investment guidelines, are based on a number of key assumptions and inputs, and are presented for indicative and/or illustrative purposes only.

The information contained in this document is not an indication whatsoever of possible future performance and must be considered on this basis. Where information, contents or materials are provided by or quoted from any third party ("Third Party Information"), AXA IM Asia does not accept any responsibility or liability for such Third Party Information, and cannot and does not provide, and shall not be taken to provide, any warranty as to the accuracy, suitability, completeness or correctness of such Third Party Information. Any views, opinions or recommendations (if any) that may be contained in such Third Party Information, unless otherwise stated, do not reflect or constitute views, opinions or recommendations of AXA IM Asia.

This document has been prepared without taking into account the specific personal circumstances, investment objectives, financial situation or particular needs of any particular person. Nothing contained within this document shall constitute an offer to enter into, or a term or condition of, any business, trade, contract or agreement with the recipient or any other party. This document shall not be deemed to constitute investment, tax or legal advice, or an offer for sale or solicitation to invest in any particular fund. If you are unsure about the meaning of any information contained in this document, please consult your financial or other professional advisers. The data, projections, forecasts, anticipations, hypothesis and/or opinions herein are subjective, and are not necessarily used or followed by AXA IM Asia or its affiliates who may act based on their own opinions and as independent departments within the organization.

Investment involves risks. You should be aware that investments may increase or decrease in value and that past performance is no guarantee of future returns, you may not get back the amount originally invested. Investors should not make any investment decision based on this material alone.

© AXA Investment Managers 2022. All rights reserved